Jurupa Unified School District ParentConnection



Completing a Saturday School Invite Form in ParentConnection

Instructions to Complete the Saturday School Invite Form in ParentConnection

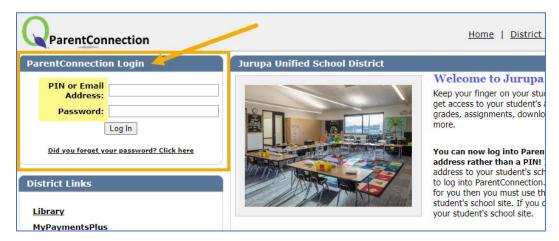


Logging in to ParentConnection

Visit the JUSD website (jurupausd.org) and click the Parent Connect link at the top.



Log in with your email address or PIN. For assistance, please contact your child's school.

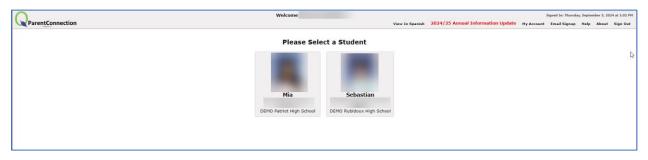






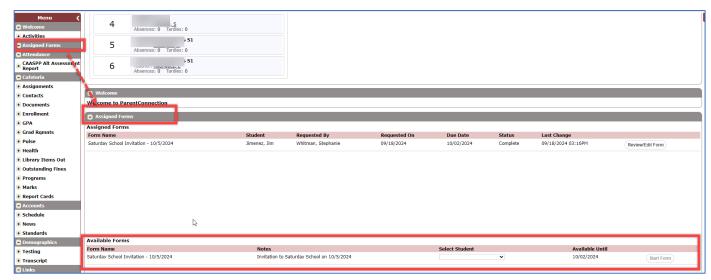
Finding the Form

Once you are logged in, select your student.



There is a Menu section called "Assigned Forms." Click on the section.

Please note: If you do not see this section, it means that there are no forms for you to complete. Please contact your child's school for more information.



The Saturday School Invitation will be under Available Forms:



*You may see other forms under Assigned Forms. These may have been assigned to you or those that you have completed for your other students.



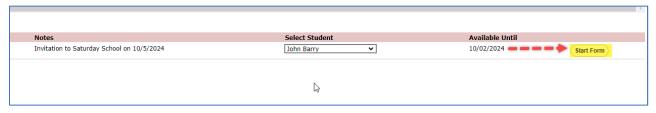


Completing the Form

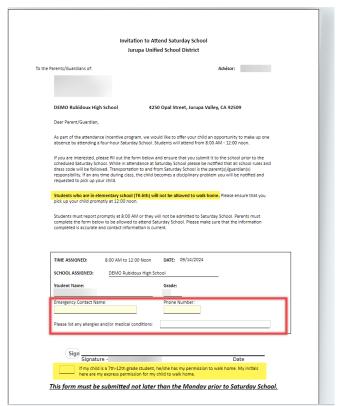
1. Select the student that you will submitting the Saturday School Invitation for:



2. Click Start Form:



3. Fill out the necessary fields. **Emergency Contact Name, Phone Number. Medical Conditions** if applicable.



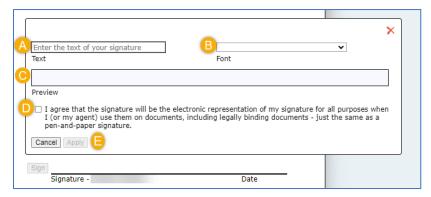
*Please note there is an option at the bottom of the form that only applies to students in grades 7th-12th.



4. After entering the necessary data you must click to Sign* the bottom of the form:



*The first time you complete a form you will need to set up your signature. Once you create it, your new signature can be used again in future forms.



Press **Sign** begin creating your signature.

- a. **Text:** Enter your name.
- b. **Font:** Choose a font for your signature.
- c. **Preview:** A preview of your new signature will appear in this box.
- d. When you are ready, click the checkbox at the bottom to agree with the acknowledgment.
- e. Apply.

A form cannot be submitted without a signature. The "Submit Completed Form" button will not be available until you have signed the form.



Click **Submit Completed Form** to finish the form.





